

D500122TC / D501522TC

Antioch®

Tub & Shower Trim Kit / Shower Only Trim Kit

SPECIFICATIONS



Features/Benefits

- 1.75 gpm (6.6 L/min) Maximum Flow Rate @80psi
- Includes Treysta™ Pressure Balance Ceramic Disc Cartridge
- Requires Treysta[™] Rough-In Valve, G00GS500 Series (Horizontal Inputs) or G00GS520 Series (Vertical Inputs)
- Includes Single-Function Mono Round Showerhead, D460052
- 6" Metal Shower Arm
- · Accommodates Standard, Back-to-Back, and Thin Wall Installations



Available Color/Finishes

Standards & Certifications Flow Rate



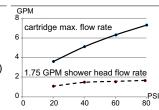
Color Description

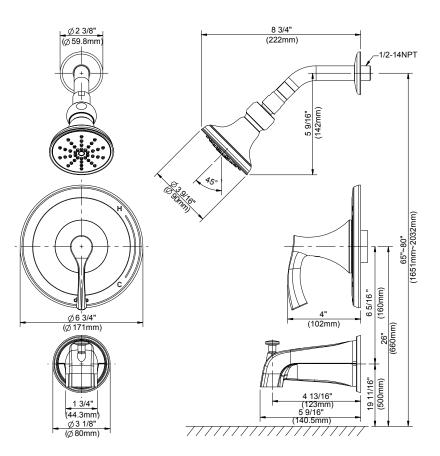
Chrome

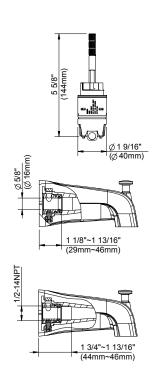
Please see danze.com or current price list for available finishes. Finish is defined by additional suffix.











Submittal I	nformation:
-------------	-------------

Name: Contractor: Location: Contact #: