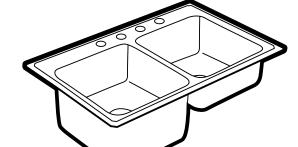
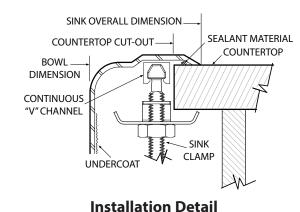


Specifications



Double Bowl Kitchen Sink Model: 22123Q





SINK DESCRIPTION

- Manufactured of 18 gauge stainless steel
- Two bowls are 14" x 16" x 11" deep (left) and 14" x 16" x 8" (right)
- The sink ledge has four fixture mounting holes, 1-1/2" in diameter
- Has two 3-1/2" diameter recessed drain openings
- Soundshield undercoating maximizes sound deadening and inhibits condensation
- Made in USA
- Includes QuickMount™ installation hardware

CUT OUT DIMENSIONS

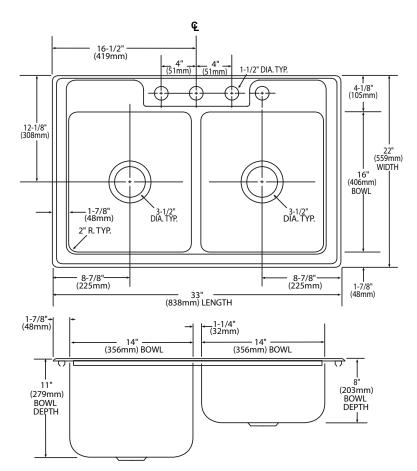
Cut out dimensions are 32-3/8" x 21-3/8", with a 1-1/4" corner radius. A tolerance of plus or minus 1/16" is acceptable

STANDARDS

Third party certified to ASME A112.19.3M/CSA B45.4 and all applicable specifications referenced therein

WARRANTY

- Lifetime limited warranty to the original homeowner
- 10 year limited warranty when used in a multifamily installation
- 5 year limited warranty when used in a commercial installation
- Visit www.moen.com/customer-support/warranty for complete details and limitations



CRITICAL DIMENSIONS

12/16