

Type T/P ½" coaxial 2-way system with hand shower and shower head EXPANSION PEX

### KIT#323VY-6-EX



cUPC®

# **Specifications**

# Composition

- TVY23C 2-way Type T/P coaxial valve trim
- R23-EX 2-way Type T/P coaxial valve rough EXPANSION PEX
- 8080C Hand shower rail
- 495C 20 cm X 30 cm (8" x 12") rectangular shower head
- 598C 15 cm (6") vertical shower arm
- 794C Elbow supply

## **Available colors**

• C: Chrome


#### **Certifications**

- CSA B125.1
- ASME A112.18.1
- ASSE 1016
- CMR248 Approval

### Warranty

This **Riobel Inc.** product you have purchased carries a Limited Lifetime Warranty on the chrome, PVD finish, blacks and all working parts and is guaranteed from the initial purchase date against all manufacturing defects. All other finishes, including plastic components, are guaranteed for one year. All electric and/or electronic parts are covered by a 5-year limited warranty.

#### **Customer Service**





# **Specifications**

# **Descriptions**

- Thermostatic/pressure balance coaxial cartridge with check valves
- Trim only
- R23, R23-SPEX or R23-EX rough required to complete
- 4 positions (OFF, 1, 1 and 2, 2) share

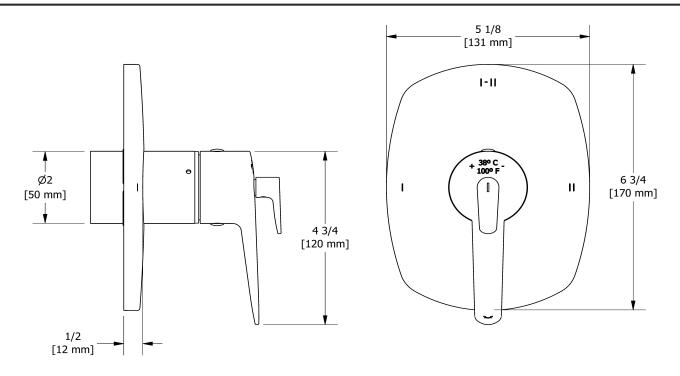
## **Available colors**

• C : Chrome

#### **Certifications**

- CSA B125.1
- ASME A112.18.1
- ASSE 1016
- CMR248 Approval
- ADA





Sizes, models and finishes may differ from thoses presented.

#### Warranty

This **Riobel Inc.** product you have purchased carries a Limited Lifetime Warranty on the chrome, PVD finish, blacks and all working parts and is guaranteed from the initial purchase date against all manufacturing defects. All other finishes, including plastic components, are guaranteed for one year. All electric and/or electronic parts are covered by a 5-year limited warranty.

#### **Customer Service**



2-way Type T/P coaxial valve rough EXPANSION PEX

**R23-EX** 



# **Specifications**

# **Descriptions**

- TXX23XX or TXX44XX trim required to complete
- Service valves
- Rough only
- Test cap
- ½" inlet EXPANSION PEX
- Two 1/2" outlets EXPANSION PEX

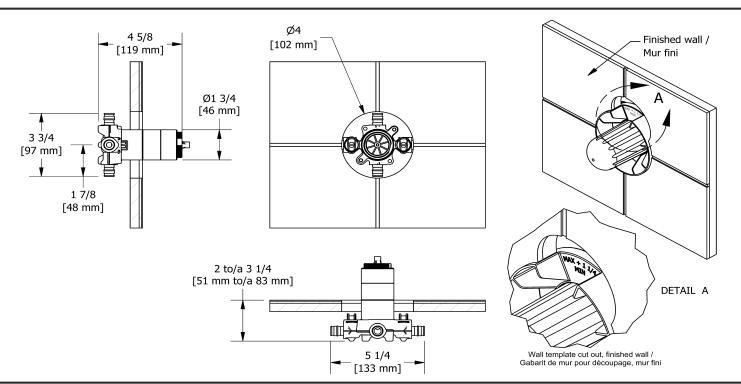
#### **Available colors**

• :

#### Certifications

- CSA B125.1
- ASME A112.18.1
- ASSE 1016
- CMR248 Approval

cUPC®



Sizes, models and finishes may differ from thoses presented.

#### Warranty

This **Riobel Inc.** product you have purchased carries a Limited Lifetime Warranty on the chrome, PVD finish, blacks and all working parts and is guaranteed from the initial purchase date against all manufacturing defects. All other finishes, including plastic components, are guaranteed for one year. All electric and/or electronic parts are covered by a 5-year limited warranty.

#### **Customer Service**



Hand shower rai



# **Specifications**

# **Descriptions**

- Scale-free
- 150 cm (59") double interlock flexible hose, swivel and 2 check valves
- Ø19 mm (¾") slide bar
- 4308, 2-jet hand shower
- Easy-Glide left cursor

### Available colors

• C : Chrome

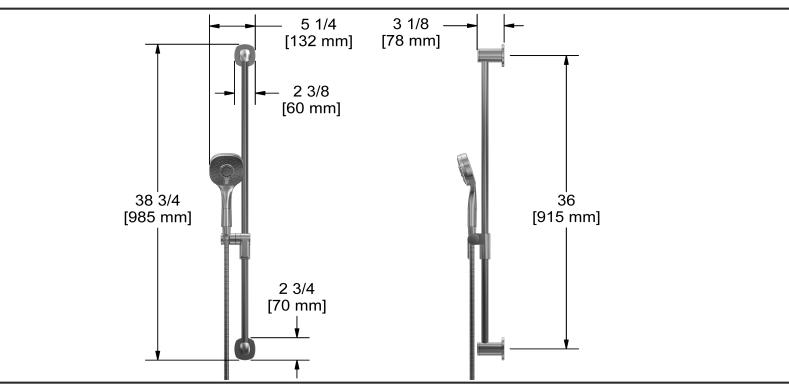
#### Available flows

- 6.7 L/min, 1.8 gpm (US) 60psi
- 5.69 L/min, 1.5 gpm (US) 60psi ( **8080-15** )

#### **Certifications**

- CSA B125.1
- ASME A112.18.1
- CMR248 Approval

CUPC®



Sizes, models and finishes may differ from thoses presented.

#### Warranty

This **Riobel Inc.** product you have purchased carries a Limited Lifetime Warranty on the chrome, PVD finish, blacks and all working parts and is guaranteed from the initial purchase date against all manufacturing defects. All other finishes, including plastic components, are guaranteed for one year. All electric and/or electronic parts are covered by a 5-year limited warranty.

#### **Customer Service**



20 cm X 30 cm (8" x 12") rectangular shower head 495





# **Descriptions**

- Swivel
- Scale-free
- Stainless steel
- G½" inlet female

#### Available colors

• C: Chrome

## **Available flows**

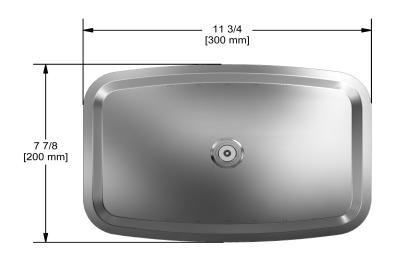
- 7.6 L/min, 2.0 gpm (US) 60psi
- 5.69 L/min, 1.5 gpm (US) 60psi ( **495-15** )
- 6.6L/min, 1.75 gpm (US) 60psi ( **495-WS** ) \*


\*EPA certification applicable to the indicated model only\*

# Certifications

- CSA B125.1
- ASME A112.18.1
- CMR248 Approval







Sizes, models and finishes may differ from thoses presented.

### Warranty

This **Riobel Inc.** product you have purchased carries a Limited Lifetime Warranty on the chrome, PVD finish, blacks and all working parts and is guaranteed from the initial purchase date against all manufacturing defects. All other finishes, including plastic components, are guaranteed for one year. All electric and/or electronic parts are covered by a 5-year limited warranty.

#### **Customer Service**





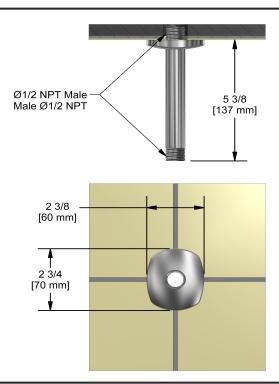
# **Specifications**

# **Descriptions**

- ½" inlet male NPT
- Shower arm with Venty flange with set screw

## **Available colors**

• C : Chrome



Sizes, models and finishes may differ from thoses presented.

#### Warranty

This **Riobel Inc.** product you have purchased carries a Limited Lifetime Warranty on the chrome, PVD finish, blacks and all working parts and is guaranteed from the initial purchase date against all manufacturing defects. All other finishes, including plastic components, are guaranteed for one year. All electric and/or electronic parts are covered by a 5-year limited warranty.

### **Customer Service**



# **Specifications**

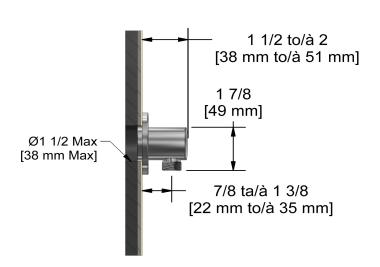
# **Descriptions**

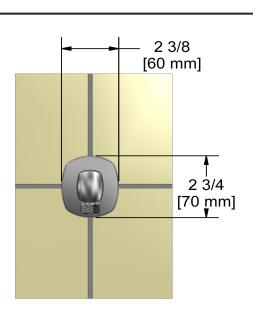
- ½" inlet female NPT
- ½" outlet male
- Adjustable depth

### **Available colors**

• C : Chrome







Sizes, models and finishes may differ from thoses presented.

#### Warranty

This **Riobel Inc.** product you have purchased carries a Limited Lifetime Warranty on the chrome, PVD finish, blacks and all working parts and is guaranteed from the initial purchase date against all manufacturing defects. All other finishes, including plastic components, are guaranteed for one year. All electric and/or electronic parts are covered by a 5-year limited warranty.

#### **Customer Service**